

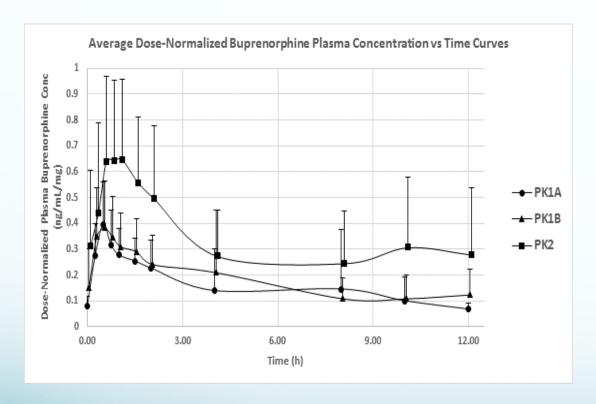
Definitions

- Pharmacokinetics what the body does to a drug (ADME).
 - studies require measurement of drug in some compartment usually blood or plasma

- Pharmacodynamics what a drug does to the body.
 - PD studies require measurement of some target organ/tissue response and its relationship to drug concentration either in blood or in tissue.

Ethical Issues with PK Studies

Dose-normalized buprenorphine plasma concentrations during pregnancy and postpartum



Bastian et al. Dose-adjusted plasma concentrations of sublingual buprenorphine are lower during than after pregnancy. AmJ Obstet Gynecol2017;216:64.e1-7.

- Measurement of drug in plasma /blood, saliva, urine poses little risk to mother or baby unless amount of blood withdrawn is excessive.
- Measurement of drug in other biological space may pose risk eg measurement in amniotic fluid or in fetal blood poses risk.
- Performing PK study with drug that mother or fetus do not need clinically poses an ethical challenge.

Why Give a Mother Unneeded Medications

- Pregnancy vs post partum
 PK studies
- Phase1/2 studies
- Metabolic cocktails –
 estimate in vivo cytochrome
 P450 and other metabolic
 enzyme activities

American Journal of Obstetrics and Gynecology (2005) 192, 633-9





Temporal changes in drug metabolism (CYP1A2, CYP2D6 and CYP3A Activity) during pregnancy

Timothy S. Tracy, PhD,^{a,*} Raman Venkataramanan, PhD,^b Douglas D. Glover, MD,^c Steve N. Caritis, MD,^d for the National Institute for Child Health and Human Development Network of Maternal-Fetal-Medicine Units

Subjects received 100 mg of caffeine (CYP1A2), 15 mg of dextromethorphan (CYP 2D6 and CYP 3A).

Ethical Issues in PK Studies

 Changing the dose or frequency of dosing to adapt to study design

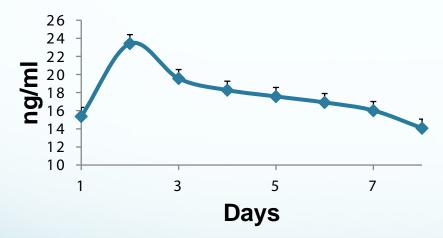
 Asking mother to fast for an unreasonable time prior to PK study

 Asking mother to delay usual time medication taken

Why Pharmacodynamics?

The PK of a drug allows determination of how the body handles the drug but does not define what concentration achieves the desired effect.

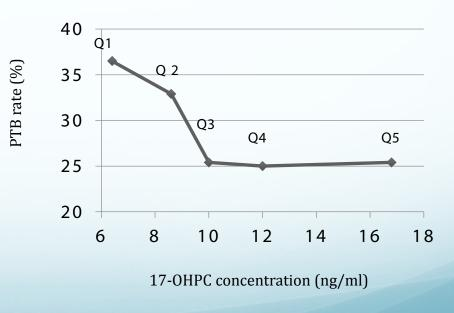
Steady State Concentrations 17-OHPC after weekly 250 mg injections



AUC₁₁	Ctrough	Cmax	T max
(ng/ml/day) (IQR)	(ng/ml) (IQR)	(ng/ml) (IQR)	(days) (IQR)
135.6 <u>+</u> 52.4 (93.1-	17.0 <u>+</u> 8.3 (11.5-	26.4 <u>+</u> 11.3 (18.0-	2.3 <u>+</u> 1.9 (1.0-3.5)
165.1)	21.0)	31.1)	

The PD response defines how much drug is required to elicit a desired response.

Relationship between median 17-OHPC concentration within each quintile of 17-OHPC concentration and PTB Rate within each quintile



Caritis, Venkataramanan et al for the MFMU

Caritis, Venkataramanan et al for the OPRU

Why are PD Studies Neded

- Off-label dosing exists for most meds used in pregnancy
- Without PD studies in pregnant women proper dosing hampered drug may be viewed as ineffective or unsafe (ritodrine)
- Some PD endpoints may be unique to pregnancy PTB (17-OHPC), tocolytics (nifedipine, Indomethacin), fetal lung maturity (BMX), neuroprotection (MgSO4)

Postpartum PK/PD and Breast Milk Studies

- Postpartum studies
 - Same ethical issues as PK/PD in pregnancy
 - Time commitment of mother
 - Separation of mom and baby

- Breast milk studies maternal blood, breast milk, neonatal biological fluid usually blood
 - Blood or biological sample from baby
 - Unavailability of breast milk to baby

