

Pregnancy and Lactation Research *Activities, Collaborations, and Opportunities*

21st Century Cures Act Section 2041, PRGLAC Task Force

Marjorie Jenkins, M.D., M.Ed.H.P., F.A.C.P. Director, Medical Initiatives & Scientific Engagement Office of Women's Health



Research Collaborations

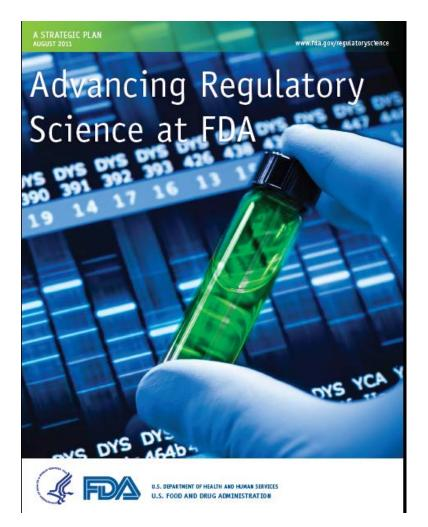
FDA collaborates internally and externally with federal, academic and other organizations to develop a variety of programs to benefit pregnant and lactating women



FDA Regulatory Science

What is Regulatory Science?

The science of developing new tools, standards, and approaches to assess the safety, efficacy, quality, and performance of FDA regulated products.



Pregnancy & Lactation Research



FDA



FDA Office of Women's Health

Women's Health Research Roadmap

A Strategy for Science and Innovation to Improve the Health of Women

FDA Office of Women's Health www.fda.gov.womensheathresearch

• Represents

Collective commitment across FDA

Resource

Leverage OWH scientific resources

- Recognize
- 7 Priority Areas



Examples of Pregnancy and Lactation Research Conducted Through Intramural Grant Funding

- Population-based computational framework for assessing xenobiotic disposition and interaction effects in pregnant women, Annie Lumen, PhD/NCTR (2017)
- Assessment of Placental Transmission of Zika Virus Glycoprotein E Immunogen-Evi Struble, PhD/CBER (2016)
- Bayesian demographic subgroup analyses for pregnant women- Judy X.
 Li, PhD/CBER (2015)
- Evaluation of pharmacokinetics of thrombogenic impurity following different routes of immune globulin administration during pregnancy -Mikhail Ovanesov, PhD, CBER (2014)
- Applications of Clinical Pharmacology Principles in Pharmacotherapy of Diseases in Pregnancy - Srikanth Nallani, Ph.D CDER (2012)
- MRI in pregnant patients: A systematic analysis of Radio-frequency heating with multi-transmit technology - Leonardo Angelone, PhD, CDRH (2012)

https://www.fda.gov/ScienceResearch/SpecialTopics/WomensHealthResearch/ucm522675.htm

Public/Private Collaborations

- Internal Exposure to Drugs
 and Chemicals¹¹ (NCTR, CDER,
 CFSAN, NICHD, Risk Sciences International,
 Duke University, Proctor and Gamble,
 University of Rhode Island)
- Medication Exposure Pregnancy Risk Evaluation Program¹² (CDER, HMO Research Network, Kaiser Permanente, Vanderbilt)
- Electromagnetic Exposure Studies¹³ (University of Houston, IT'IS Foundation)
- Lactation Studies (CDER, NICHD, Duke)

Interagency Collaborations

- Treating for Two^{1,2} (OWH, CDER DPMH, CDC)
- Oxybenzone Studies^{3,4,5} (NTP/NIEHS, CDER, NCTR)
- BPA Metabolism⁶ (NCTR, CDRH,CFSAN, NTP/NIEHS)
- National Health and Nutrition Examination Survey^{7,8} (CFSAN, CDC)
- Dietary Patterns during preconception/pregnancy and Related Disorders and Birth outcomes^{9,10} (FDA, USDA)



Medication Exposure Pregnancy Risk Evaluation Program¹²

(CDER, HMO Research Network, Kaiser Permanente, Vanderbilt)

- A collaborative effort intended to provide a large, ethnically and geographically diverse population with which to address a variety of important and timely issues surrounding medication use in pregnancy, and to provide an avenue for ongoing research
- Brings together the clinical and research expertise and population-based databases from 9 study sites which conduct post marketing surveillance studies
- Data resources include information on maternal and infant characteristics and medical care from automated databases

عن المعالية Author Manuscript ساله المعالية ال معالية المعالية المعالي

Published in final edited form as: Matem Child Health J. 2012 October ; 16(7): 1349–1354, doi:10.1007/s10995-011-0902-x

Medication Exposure in Pregnancy Risk Evaluation Program

Susan E. Andrade Meyers Primary Care Institute, 630 Plantation St., Worcester, MA 01605, USA

Robert L. Davis Kaiser Permanente Georgia, Atlanta, GA, USA

T. Craig Cheetham Kaiser Permanente Southern California, Downey, CA, USA

William O. Cooper School of Medicine, Vanderbilt University, Nashville, TN, USA

De-Kun Li Kaiser Permanente Northern California, Oakland, CA, USA

Thushi Amini Office of Surveillance and Epidemiology, Center for Drug Evaluation and Research, U.S. Food and Drug Administration, Silver Spring, MD, USA

Sarah J. Beaton LCF Research, Albuquerque, NM, USA

Sascha Dublin Group Health Center for Health Studies, Seattle, WA, USA

Tarek A. Hammad Office of Surveillance and Epidemiology, Center for Drug Evaluation and Research, U.S. Food and Drug Administration, Silver Spring, MD, USA

Pamala A. Pawloski HealthPartners Research Foundation, Bloomington, MN, USA

Marsha A. Raebel Kaiser Permanente Colorado, Denver, CO, USA

David H. Smith Kaiser Permanente Northwest, Portland, OR, USA

Judy A. Staffa Office of Surveilance and Epidemiology, Center for Drug Evaluation and Research, U.S. Food and Drug Administration, Silver Spring, MD, USA

Sengwee Toh

Harvard Medical School and Harvard Pilgrim Health Care Institute, Boston, Mass, USA

Inna Dashevsky

Harvard Medical School and Harvard Pilgrim Health Care Institute, Boston, Mass, USA

Katherine Haffenreffer

Harvard Medical School and Harvard Pilgrim Health Care Institute, Boston, Mass, USA

Kimberly Lane Harvard Medical School and Harvard Pilgrim Health Care Institute, Boston, Mass, USA

Richard Platt

Harvard Medical School and Harvard Pilgrim Health Care Institute, Boston, Mass, USA

Pamela E. Scott

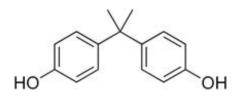
Office of Surveillance and Epidemiology, Center for Drug Evaluation and Research, U.S. Food and Drug Administration, Silver Spring, MD, USA

Medication Exposure in Pregnancy Risk Evaluation Program (MEPREP)

FDA

- Studies completed using MEPREP, include
 - Birth certificate linkage¹⁴, elective induction¹⁵, linkage algorithms¹⁶, risks of sulfonamide use¹⁷
 - Evaluation of the prevalence of asthma medications¹⁸, anticonvulsants¹⁹, antidiabetics²⁰, antipsychotics²¹, and antivirals²²
 - Validity studies to evaluate data elements within the databases and gestational age assumptions based upon administrative data^{23,24}
- Ongoing studies using MEPREP, include
 - A 3-year FDA-funded epidemiologic study beginning in 2016, to evaluate the association between neural tube defects and maternal exposure to prescription opioids during early pregnancy





BISPHENOL A (BPA)

- Industrial chemical used in the manufacture of polycarbonate plastic and epoxy resins, possesses weak estrogenic activity
- Found in food and drink packaging, medical devices, dental sealants, digital media (CDs, DVDs), thermal paper products
- Widespread human exposure; detected in ~95% urine samples of US population (NHANES)
- Estimated human daily intake is < 1 μg BPA/kg body weight (bw)</p>
- Major route of human exposure is dietary



CLARITY-BPA

- <u>Consortium Linking Academic and Regulatory Insights on the Toxicity of BPA</u>
- Research consortium involving scientists from:
 - FDA/NCTR and FDA/Center for Food Safety and Applied Nutrition (CFSAN)
 - NIEHS/NTP and DERT (Division of Extramural Research/Training)
 - 13 NIEHS/DERT-funded university-based grantees
- Concept was suggested by NIEHS given on-going disagreement on the conclusions on BPA safety of the preponderence of international regulatory agencies, including FDA, and some academic investigators
- Intention was to integrate data from university-based grantee studies with those of a guideline-compliant study to contribute to the safety assessment of BPA

NCTR'S 2-YEAR CHRONIC (CLARITY-BPA "CORE") STUDY




- Modified guideline, GLP-compliant study
- Prior 90-day toxicology study using same model showed clear adverse effects only at 100 and 300 mg/kg body weight/day (Delclos *et al.,* Toxicol Sci 139:174-197, 2014)
 - High dose for the 2 year study is 25 mg/kg body weight/day, selected relative to human exposures (i.e. adequate safety margin) rather than 90-study results
- All CLARITY-BPA participants were involved in and agreed upon the final design of the core study
- Detailed descriptions of study concept and design have been published:
 - Schug *et al.*, A new approach to synergize academic and guideline-compliant research: the CLARITY-BPA research program. Reprod Toxicol 40: 25-30, 2013
 - Heindel *et al.*, NIEHS/FDA CLARITY-BPA research program update. Reprod Toxicol 58: 33-44, 2015

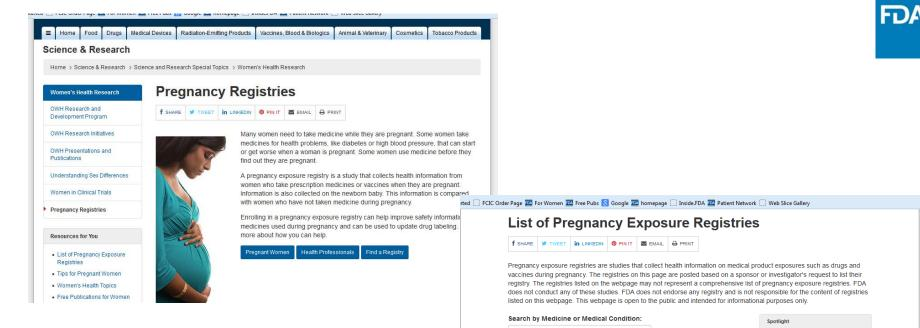


Biomarkers, EndpointS and Other Tools BEST (FDA, NIH)

- Clarifies terminology related to biomarkers and surrogate endpoints
- Examples
 - Monitoring Biomarker
 - Serial fundal height during pregnancy (pg 7)
 - Predictive Biomarker
 - Serum protein levels during pregnancy (pg 18)



<u>https://www.ncbi.nlm.nih.gov/books/NBK326791/?report=reader</u> <u>https://blogs.fda.gov/fdavoice/index.php/tag/biomarkers-endpoints-and-other-tools-best/</u>



(Search results update automatically as you type)

Medical Condition

(MS)

Asthma

Autoimmune Diseases: Crohn's Disease,

Arthritis Multiple Sclerosis

Rheumatoid Arthritis,

Psoriasis, Psoriatic

Registry

Diseases Study

OTIS Pregnancy

Outcomes and

Acthma

How to contact

(OTIS)

OTIS AutoImmune MotherToBaby Pregnancy Studies conducted by the Ongoing

pregnancy-studies/autoimmune-studies/ Phone: 1-877-311-8972

Organization of Teratology Information Specialists

Website: http://www.pregnancystudies.org/ongoing-

Organization of Teratology Information Specialists

MotherToBaby Pregnancy Studies conducted by the Ongoing

Show 10 - entries

Medicine

Multiple Drugs

Multiple Drugs

www.fda.gov/pregnancyregistries

PREGNANCY REGISTRIES

· Pregnancy Registry Homepage

Export Print

Status

Other Pregnancy Resources
 Report a Problem with a Medicine



Pregnancy and Lactation

FDA GUIDANCES



FDA Guidances: Pregnancy and Lactation

Submission of Premarket Notifications for Magnetic Resonance Diagnostic Devices²⁵

*Revised Recommendations for Reducing the Risk of Zika Virus Transmission by Blood and Blood Components*²⁶

Considerations for Developmental Toxicity Studies for Preventive and Therapeutic Vaccines for Infectious Disease Indications²⁷

Reproductive and Developmental Toxicities —Integrating Study Results to Assess Concerns²⁸

Evaluating the risks of drug exposure in human pregnancies²⁹

Establishing Pregnancy Exposure Registries³⁰



Draft Guidances

Pregnancy, Lactation, and Reproductive Potential: Labeling for Human Prescription Drug and Biological Products-Content and Format³¹

Pharmacokinetics in Pregnancy - Study Design, Data Analysis, and Impact on Dosing and Labeling³²

Clinical Lactation Studies - Study Design, Data Analysis and Recommendations for Labeling³³

FDA MECHANISMS FOR EXTERNAL RESEARCH ENGAGEMENT

Opportunities





FDA Centers of Excellence in Regulatory Science and Innovation (CERSI)

Mission & Goals:

To facilitate cooperative relationships and build strategic alliances among FDA and leading **academic institutions** to provide the Agency ready access to research capabilities, training and education and a platform for communication and dialogue with stakeholders in support of FDA's regulatory science needs, scientific workforce development, and its regulatory mission that includes speeding innovations to advance public health.

For more information, visit CERSI web site:

https://www.fda.gov/ScienceResearch/SpecialTopics/RegulatoryScience/ucm301667.htm https://www.fda.gov/ScienceResearch/SpecialTopics/RegulatoryScience/ucm493022.htm



CERSI Framework





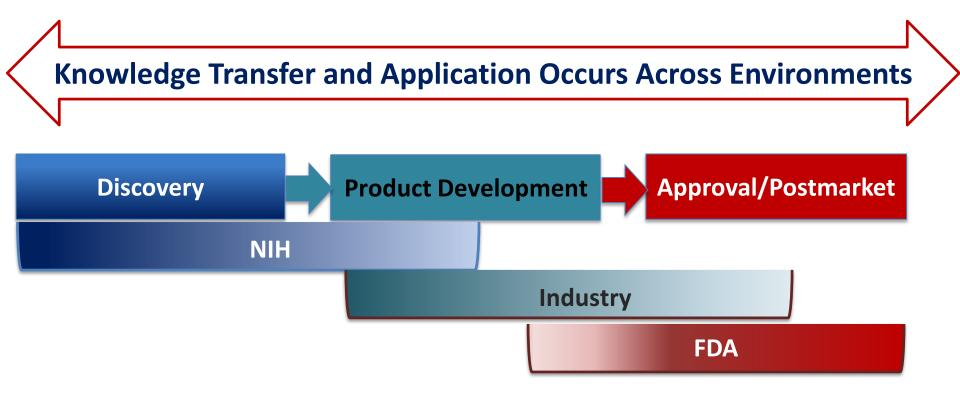
Extramural Research Funded Through the Broad Agency Announcement (BAA)

- Solicitation encourages science and tech-based participation & academia to meet FDA goals for regulatory science
- Focus on FDA Scientific Priority Areas in Advancing Regulatory Science

https://www.fda.gov/ScienceResearch/Special Topics/RegulatoryScience/ucm227223.htm



Research Environments





Opportunities to Strengthen Research Collaboration

Awareness

- Communication
- Engagement
 - Relationships
- Collaboration
 - Actively working together
- Dissemination
 - Strategic outreach
- Endurance
 - Continued Collaboration





THANK YOU

References



- 1. https://www.cdc.gov/pregnancy/meds/treatingfortwo/index.html
- 2. https://www.cdc.gov/ncbddd/birthdefects/documents/ncbddd_birth-_defects_medicationuseonepager_cdcrole.pdf
- 3. https://www.niehs.nih.gov/health/materials/ntp_annual_report_fy2012_508.pdf
- 4. <u>https://www.fda.gov/aboutfda/centersoffices/oc/officeofscientificandmedicalprograms/nctr/</u>
- 5. https://www.fda.gov/downloads/Counterterrorism/UCM399130.pdf
- 6. https://www.fda.gov/newsevents/publichealthfocus/ucm064437.htm
- 7. <u>https://www.cdc.gov/nchs/nhanes/about_nhanes.htm</u>
- 8. https://www.cdc.gov/nchs/nhanes/nhanes_questionnaires.htm
- 9. https://www.fda.gov/downloads/NewsEvents/PublicHealthFocus/UCM424266.pdf
- 10. https://www.cnpp.usda.gov/birthto24months
- 11. https://www.fda.gov/aboutfda/centersoffices/oc/officeofscientificandmedicalprograms/nctr/
- 12. https://link.springer.com/article/10.1007%2Fs10995-011-0902-x
- 13. <u>https://www.ncbi.nlm.nih.gov/pubmed?term=%22Physics+in+medicine+and+biology%22%5BJour%5D+AND+2003%5Bpdat%5D+AND+Kainz+W%5Bauthor%5D&cmd=de</u>tailssearch
- 14. <u>https://www.ncbi.nlm.nih.gov/pmc/articles/PMC3707923/pdf/nihms473589.pdf</u>
- 15. http://online.liebertpub.com/doi/pdf/10.1089/jwh.2014.4779
- 16. <u>http://onlinelibrary.wiley.com/doi/10.1002/pds.3728/epdf</u>
- 17. http://onlinelibrary.wiley.com/doi/10.1002/pds.3919/full
- 18. https://link.springer.com/article/10.1007%2Fs10995-012-1173-x
- 19. https://www.ncbi.nlm.nih.gov/pmc/articles/PMC3481178/pdf/nihms-402254.pdf
- 20. https://www.ncbi.nlm.nih.gov/pmc/articles/PMC3811068/
- 21. <u>https://link.springer.com/article/10.1007%2Fs00737-013-0330-6</u>
- 22. http://link.springer.com/openurl?volume=18&spage=64&issn=1092-7875&issue=1&genre=article
- 23. <u>http://onlinelibrary.wiley.com/doi/10.1002/pds.3319/epdf</u>
- 24. http://onlinelibrary.wiley.com/doi/10.1002/pds.3407/epdf
- 25. https://www.fda.gov/downloads/medicaldevices/deviceregulationandguidance/guidancedocuments/ucm454613.pdf
- 26. https://www.fda.gov/downloads/BiologicsBloodVaccines/GuidanceComplianceRegulatoryInformation/Guidances/Blood/UCM518213.pdf
- 27. https://www.fda.gov/downloads/BiologicsBloodVaccines/GuidanceComplianceRegulatoryInformation/Guidances/Vaccines/ucm092170.pdf
- 28. https://www.fda.gov/downloads/Drugs/GuidanceComplianceRegulatoryInformation/Guidances/UCM079240.pdf
- 29. https://www.fda.gov/downloads/Drugs/GuidanceComplianceRegulatoryInformation/Guidances/UCM071645.pdf
- 30. https://www.fda.gov/downloads/Drugs/GuidanceComplianceRegulatoryInformation/Guidnces/UCM071639.pdf
- 31. https://www.fda.gov/downloads/Drugs/GuidanceComplianceRegulatoryInformation/Guidances/UCM425398.pdf
- 32. https://www.fda.gov/downloads/Drugs/GuidanceComplianceRegulatoryInformation/Guidances/UCM072133.pdf
- 33. https://www.fda.gov/downloads/Drugs/GuidanceComplianceRegulatoryInformation/Guidances/UCM072097.pdf



Additional References: BPA Collaborative Research Programs

- 1. Heindel JJ, Newbold RR, Bucher JR, et al. NIEHS/FDA CLARITY-BPA research program update. *Reproductive toxicology (Elmsford, NY).* 2015;58:33-44. doi:10.1016/j.reprotox.2015.07.075.
- Camacho L, Basavarajappa MS, Chang C-W, et al. Effects of oral exposure to bisphenol A on gene expression and global genomic DNA methylation in the prostate, female mammary gland, and uterus of NCTR Sprague-Dawley rats. *Food and chemical toxicology : an international journal published for the British Industrial Biological Research Association*. 2015;81:92-103. doi:10.1016/j.fct.2015.04.009.
- 3. Rebuli ME, Cao J, Sluzas E, et al. Investigation of the Effects of Subchronic Low Dose Oral Exposure to Bisphenol A (BPA) and Ethinyl Estradiol (EE) on Estrogen Receptor Expression in the Juvenile and Adult Female Rat Hypothalamus. Toxicological Sciences. 2014;140(1):190-203. doi:10.1093/toxsci/kfu074.
- 4. Churchwell MI, Camacho L, Vanlandingham MM, et al. Comparison of Life-Stage-Dependent Internal Dosimetry for Bisphenol A, Ethinyl Estradiol, a Reference Estrogen, and Endogenous Estradiol to Test an Estrogenic Mode of Action in Sprague Dawley Rats. Toxicological Sciences. 2014;139(1):4-20. doi:10.1093/toxsci/kfu021.
- Delclos KB, Camacho L, Lewis SM, et al. Toxicity Evaluation of Bisphenol A Administered by Gavage to Sprague Dawley Rats From Gestation Day 6 Through Postnatal Day 90. *Toxicological Sciences*. 2014;139(1):174-197. doi:10.1093/toxsci/kfu022.
- 6. Shug TT, Heindel JJ, Camacho L, et al. A new approach to synergize academic and guideline-compliant research: the CLARITY-BPA research program. *Reproductive Toxicology*. 2013 Sep;40:35-40. doi: 10.1016/j.reprotox.2013.05.010.
- 7. Doerge DR, Vanlandingham M, Twaddle NC, et al. Lactational transfer of bisphenol A in Sprague-Dawley rats. *Toxicology Letters. 2010 Dec 15;199(3):372-6. doi: 10.1016/j.toxlet.2010.09.022.*