# Funding the Best Science

### NICHD Payline Discussion Options to Optimize...

### January 2016



Eunice Kennedy Shriver National Institute of Child Health and Human Development



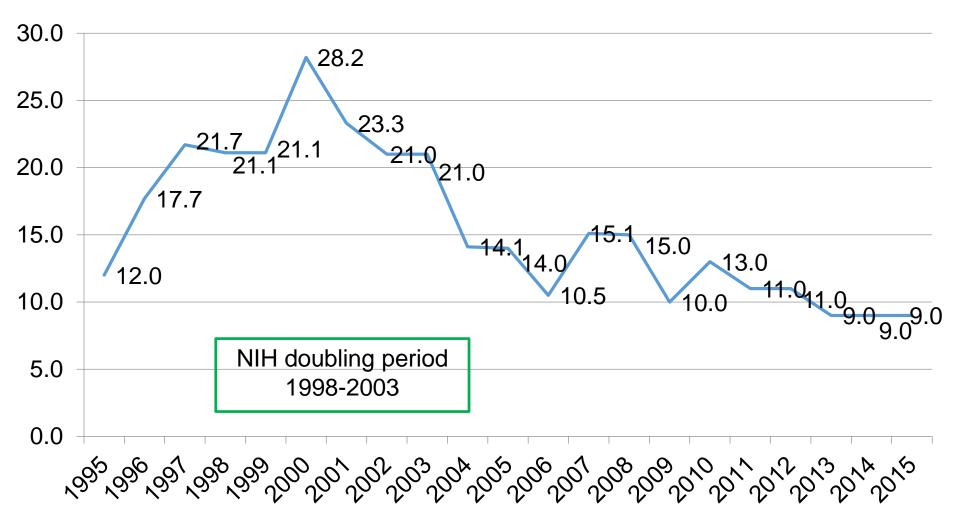


### Our grantees don't like our payline

### We aren't that keen on it either But most important is to fund the best science

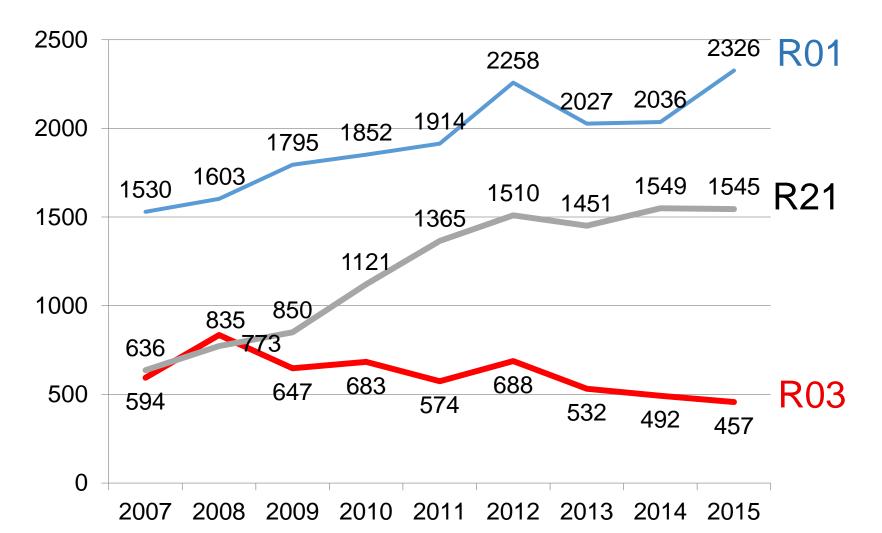
Let's talk

### **NICHD Historical Paylines, R01s**



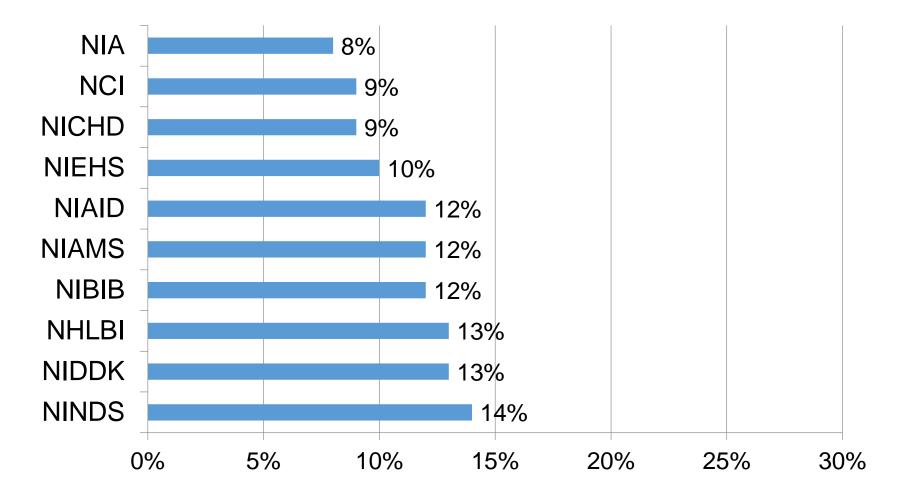


### **Application Trends**





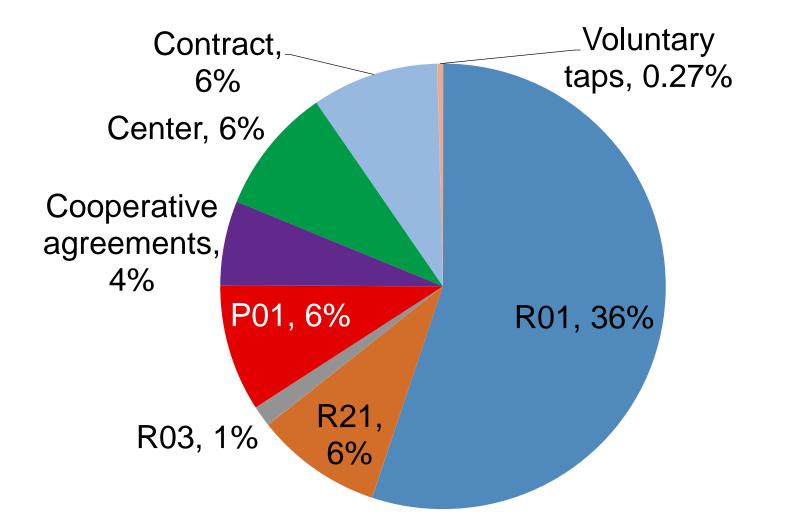
### NIH R01 Paylines (2015)



### Payline Components

- Grants
  - RPGs
    - R01, R21, R03, P01
  - Cooperative agreements
  - Centers
  - Other
- Contracts
- "Voluntary" Taps

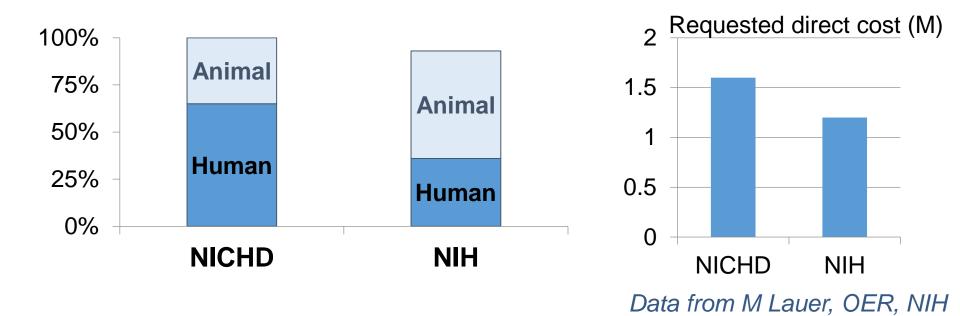
### NICHD Components as % of budget





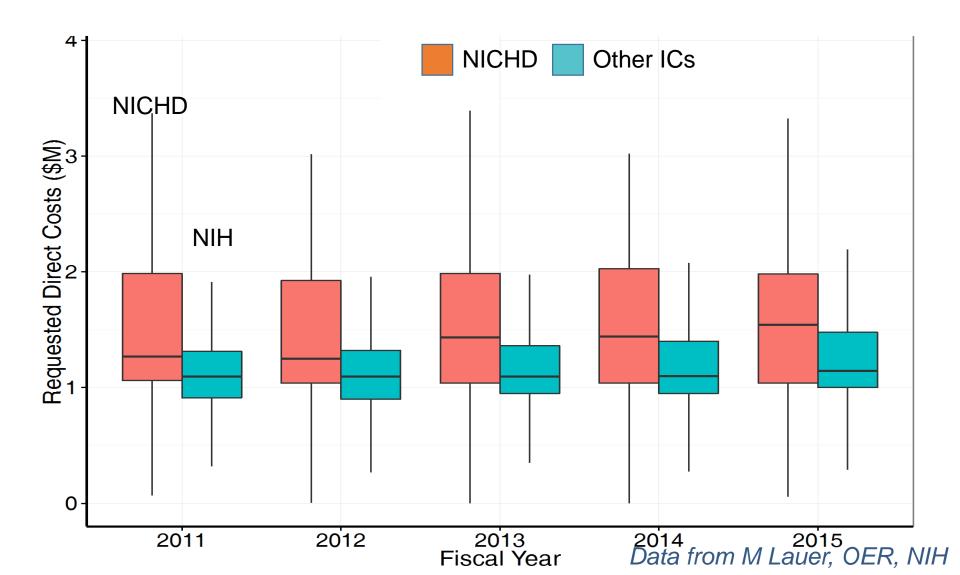
## Characteristics of scored applications

Human Study65% (2836)36% (26855)Animal Study35% (1517)57% (42671)Requested Direct Costs (\$M) $1.2 \, 1.6 \, 2.4$  $1.2 \, 1.2 \, 1.3$ 

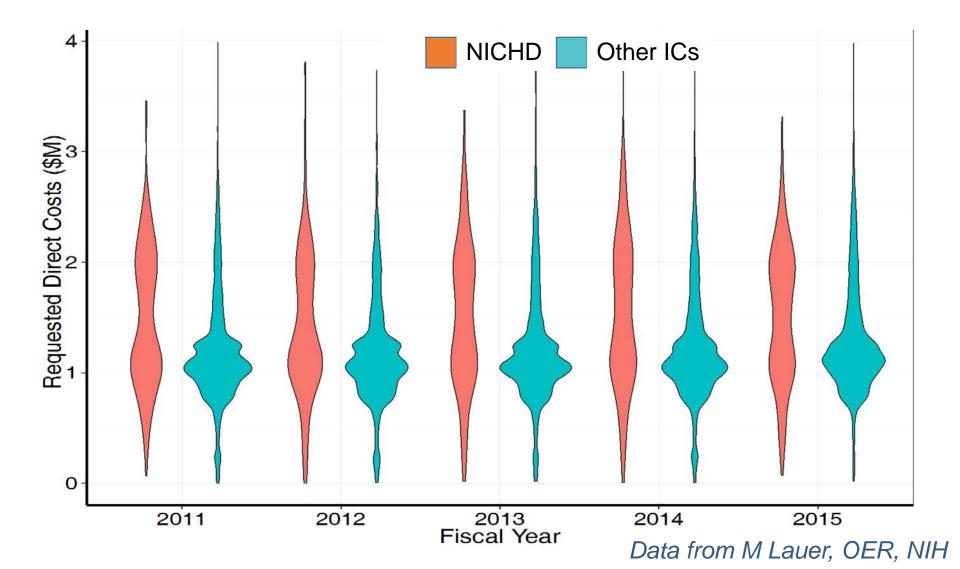




### R01 direct costs: NICHD higher and increasing

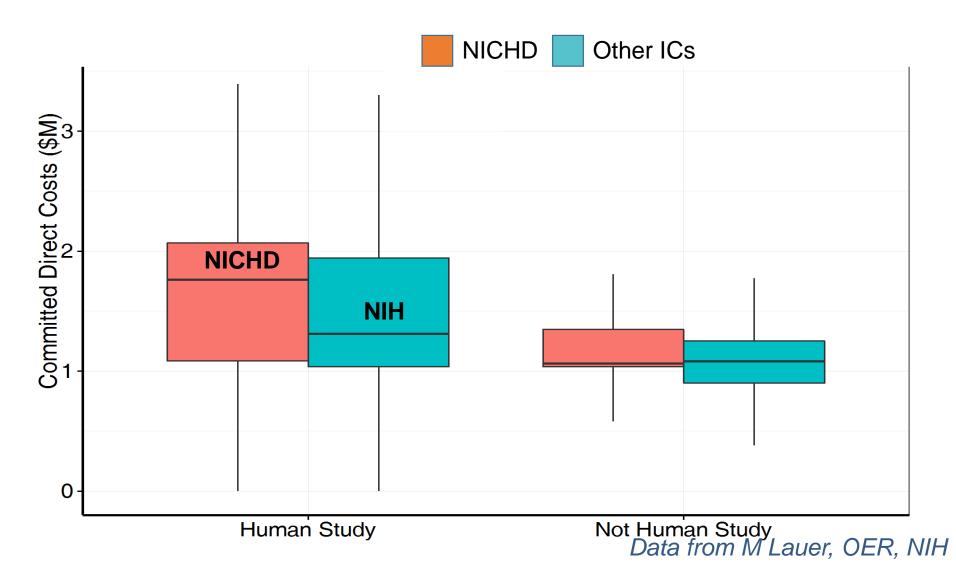


### R01 direct costs: NICHD higher and bimodal





### 



# $\bigcirc$

## Summary of NICHD funding

- Payline declined, applications increasing
- No change over time in scores
- Compared to other ICs:
  - More human subjects studies and fewer animal studies
  - Higher requested budgets
    - Increasing over time
    - Higher budgets for human subjects work

NIH Leadership Forum

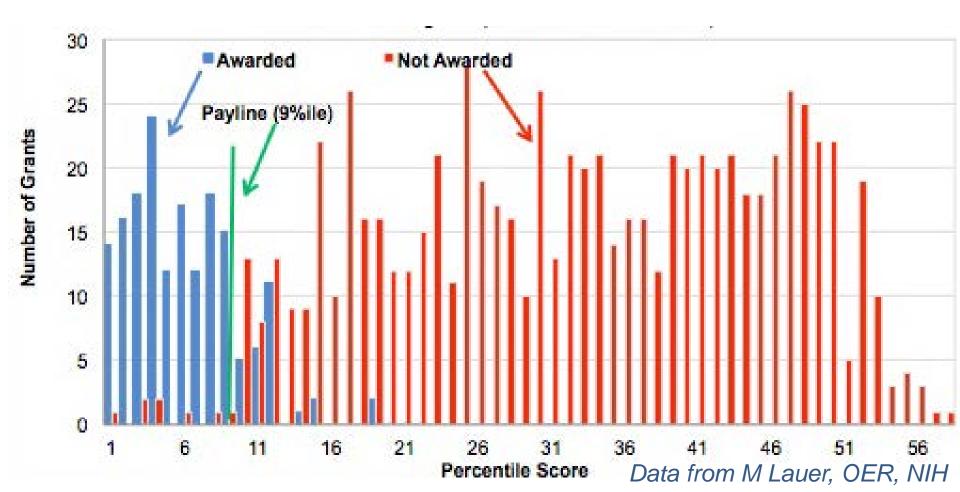
October 2015

 Best practices for making funding decisions

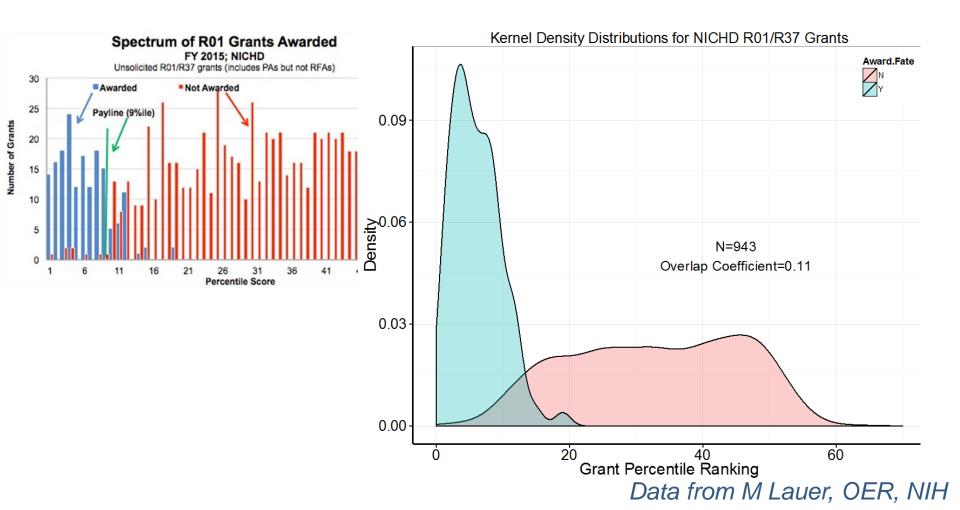
Efficiency of funding

### Spectrum of R01 Grants Awarded

FY 2015; NICHD Unsolicited R01/R37 grants (includes PAs but not RFAs)

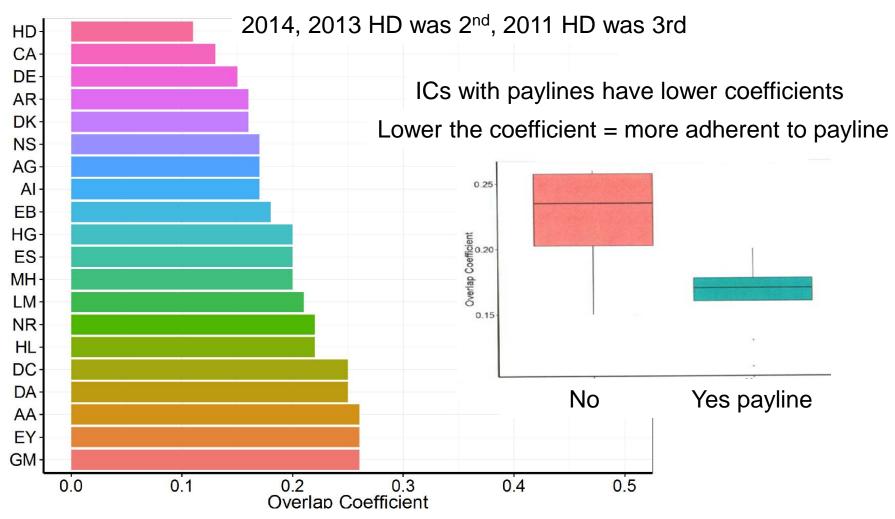


### NICHD





### NIH Award Overlap Coefficients (2015)



### Data from M Lauer, OER, NIH

### NIH Findings

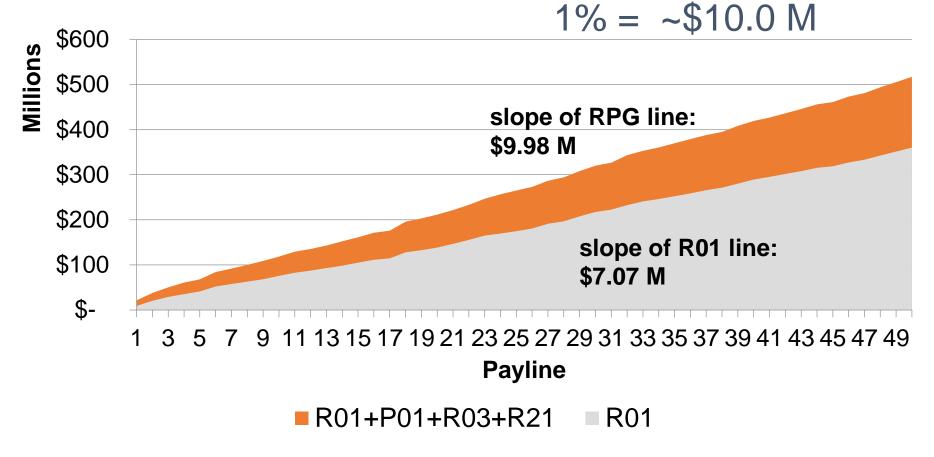
- NIH Strategic plan discusses funding strategy
- ICs are more similar than different; more consistency across ICs than expected
- Recommendations
  - Consider PI minimum time
  - Consider limit # grants/PI
  - Select pay best science

### NICHD

# What is needed to fund the best science?



### **NICHD** Funding Level and Payline



based on 2014 data

### Implementation

- Tighten referral guidelines
- Tighten transfer acceptance
- Clinical trials by FOA
- Stricter methods for large grant acceptance
- Limit PA, PAR, and secondary assignments

- Stringent on > \$1M applicants
- Limit long-standing grants
- Limit duration of awards
- P01s by FOA (no parent FOA)

- Limit mechanisms
- Examine larger programs to find savings
- Limit # awards to a PI; Require higher % effort

- Stringent on > \$1M applicants
- Limit long-standing grants
- Limit duration of awards
- P01s by FOA (no parent FOA)

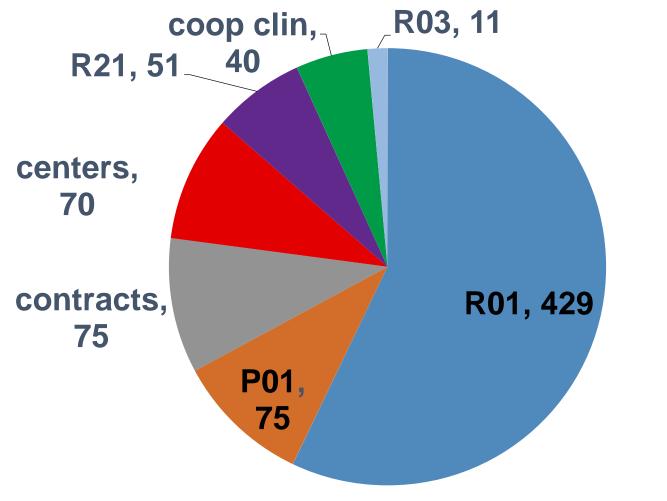
- Limit mechanisms
- Examine larger programs to find savings
- Limit # awards to a PI; Require higher %effort

# $\bigcirc$

- Stringent on > \$1M applicants
- Limit long-standing grants
- Limit duration of awards
- P01s by FOA (no parent FOA)

- Limit mechanisms
- Examine larger programs to find savings
- Limit # awards to a PI; Require higher %effort

### 2014 NICHD Funding by Mechanism (M)



~\$10M to move payline by 1%



- Stringent on > \$1M applicants
- Limit long-standing grants

- Limit mechanisms
- Examine larger programs to find savings
- Limit duration of awards
  P01s by FOA (no parent FOA)
   Limit # awards to a
   PI; Require higher %effort



### Top NICHD programs by FY 15 Funding

Westat Pediatric-Maternal HIV/AIDS

Adolescent Medicine Trials Network

IDD Centers

NCTRI (formerly SCCPRIR)

Maternal Fetal Medicine Units

Neonatal Research Network

Human structural birth defects

Leadership for HIV/AIDS clinical trials

Autism Centers of Excellence

Population Research Infrastructure

Contraceptive Clinical Trials Network

Pediatric HIV/AIDS cohort study

Learning disabilities centers and hubs

**Global Network** 

Pelvic floor disorders network

Top 15 programs: \$196.4 M (16% of total budget)

Non AIDS \$119.7 M (10% of total budget)

Program totals include all FOAs related to program. Based on data downloaded from IMPAC II FY 2015 frozen (IRDB) files. Contracts data supplied by FMB.

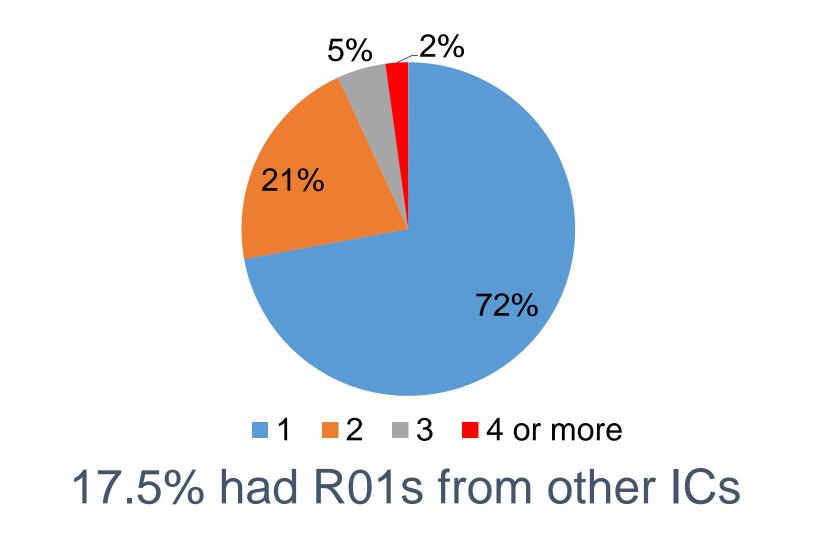
# $\bigcirc$

- Stringent on > \$1M applicants
- Limit long-standing grants
- Limit duration of awards
- P01s by FOA (no parent FOA)

- Limit mechanisms
- Examine larger programs to find savings
- Limit # awards to a PI; Require higher % effort



## NICHD R01s FY2014 (n=1225)

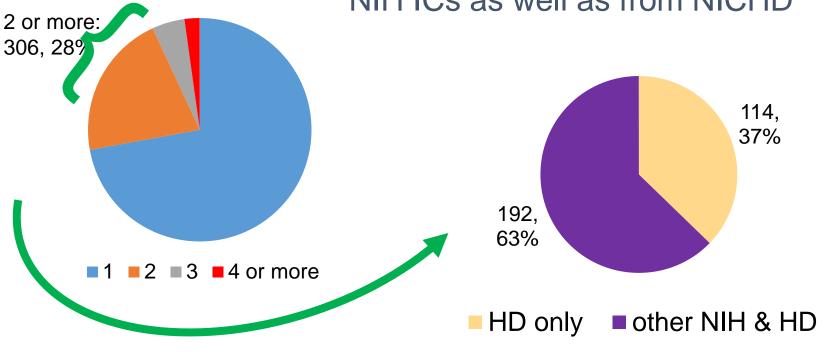




### NICHD R01 PIs with multiple NIH R01s

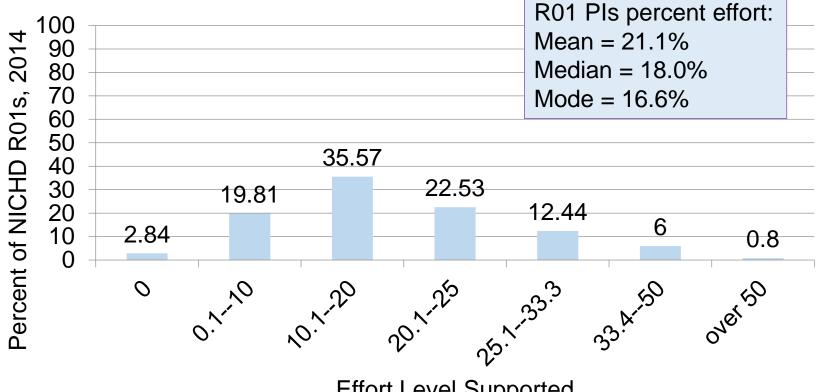
### 306 NICHD PIs with $\geq$ 2 R01s

- 37% (n=114) only NICHD RO1s
- 63% (n=192) had R01s from other NIH ICs as well as from NICHD





### **PI** Percent Effort Supported on **NICHD R01s**, 2014



Effort Level Supported



### Funding the Best Science

- -Flexibility for discretionary funding
- -Identify savings by being more strategic about our investments in:
  - Mechanisms
  - # awards / investigator
  - Large programs
  - Acceptance of large grants
  - > 1M reviews
  - Participation in FOAs



# Goal: Funding the Best Science



### NICHD: R01 Payline & Success Rates All R01 success rate Type 1 R01 success rate

