
Division of Intramural Population Health Research

Eunice Kennedy Shriver National Institute of Child Health and Human Development







Division of Intramural Population Health Research

- Who we are
- What we do
- Metrics of leading discovery & mentoring



Who we are...

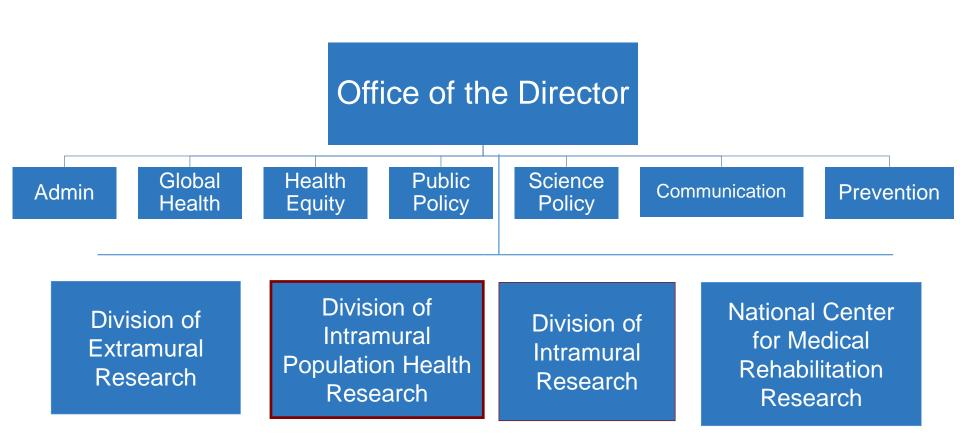


Mission

• **Mission**: To conduct research leading to the promotion of population health and well-being.



Eunice Kennedy Shriver National Institute of Child Health and Human Development





Division of Intramural Population Health Research

Eunice Kennedy Shriver National Institute of Child Health and Human Development

Division



Deputy Director



Office of the Director

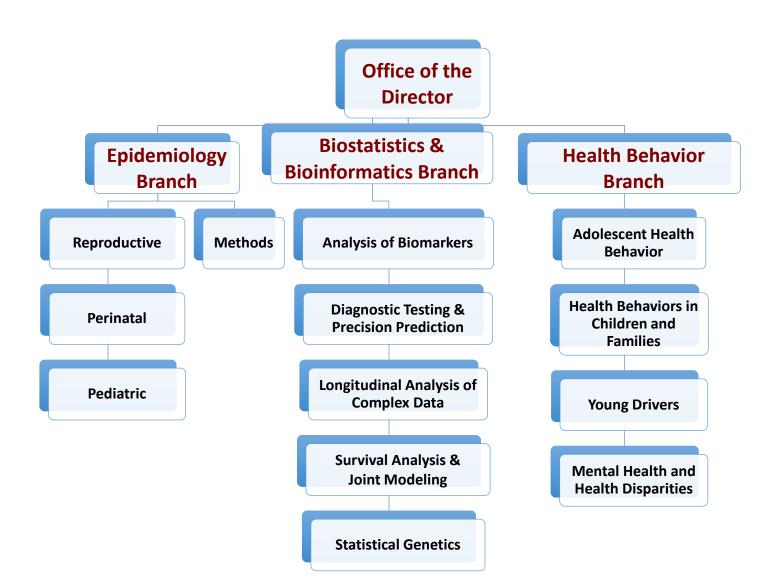


Biostatistics & Bioinformatics Branch

Epidemiology Branch Health Behavior Branch



Research Expertise





What we do...

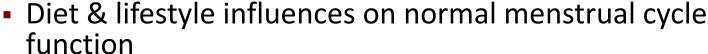
Promoting health for populations across the lifespan

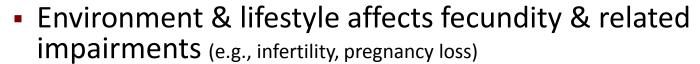
(understanding the early origins of health & well-being)

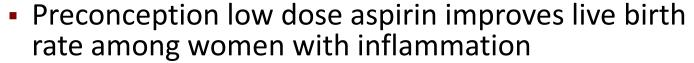


Preconception Window


Discoveries













- Research in progress
 - Zinc/folate supplement may improve semen quality
 & infertility treatment outcomes
 - Diet may improve female fecundity & fertility







In Utero Window

Discoveries





Twin trajectories differ from singletons starting at 32 weeks

- Research in progress
 - Early origins of mental health & suicide
 - Diet & food satiety and pregnancy outcomes
 - GDM exposure & offspring's health









Infancy & Childhood

Discoveries

 Mode of conception not associated with growth and development through age 3 years



 Behavioral interventions associated with better management of type 1 diabetes in children





- Research in progress
 - Maternal food reward sensitivities & self-regulation programming infant's sensitivities, diet & growth





Adolescent & Young Adulthood

Discoveries

 College students reported more binge drinking & blackouts, behaviors associated with school, work, police, and personal problems



 Teenage drivers engaged in secondary tasks had 4-8 times crash risk

Research in progress

 Identifying optimal driving behaviors for new drivers to minimize/prevent crashes... understanding their behavioral etiology



Reproductive health – early markers of health across the lifespan

- Research in progress
 - Etiology & prevention of GDM transition to T2D



Impaired fecundity in pathway to gynecologic disorders



Reproductive health & mortality





Emerging Research Areas

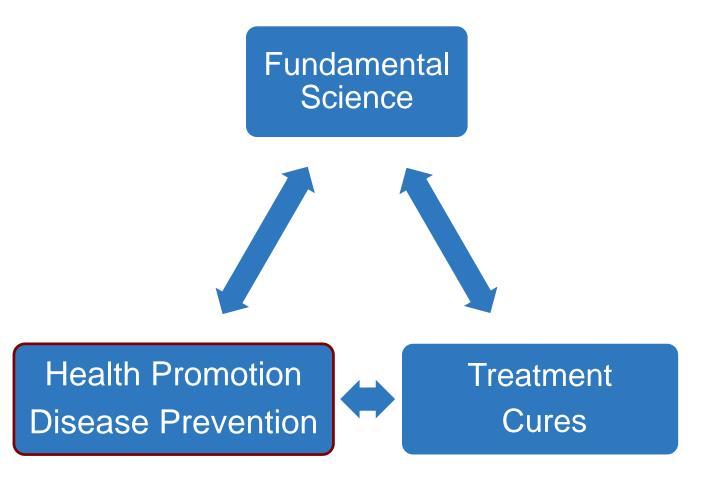
- Epigenetic reprogramming & fetal resilience
- Couple and family-based studies (e.g., pregnancy trying outcomes, children's development, trans-generational influences)
- Reproductive health in the pathway to adult health
- Methods & analytic tools (e.g., causal inference, exposome, hierarchical & high dimensional data)

Promoting health with guidance & targeted interventions



NIH-Wide Strategic Plan Framework, 2016-2020

(turning discovery into health)





President Franklin D. Roosevelt's dedication of the NIH "...to the underlying philosophy of **public health**..."

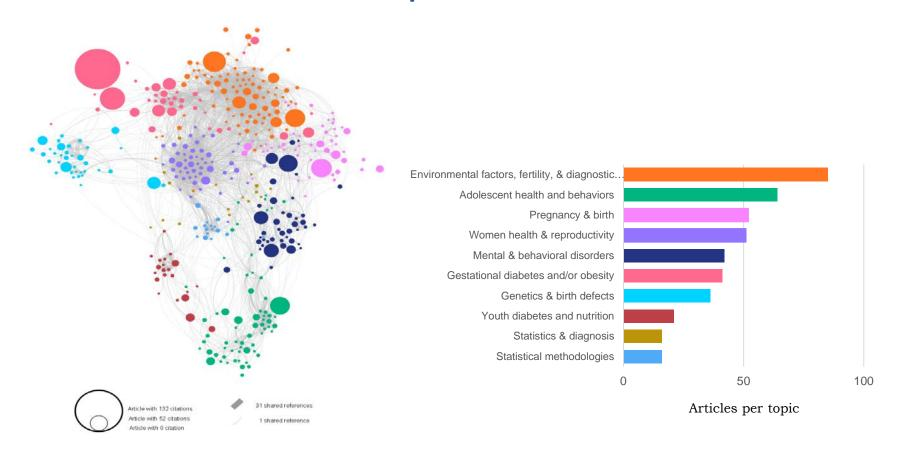


Measuring our impact

(research, mentoring, professional service, health)



Publication Impact, 2012-2015

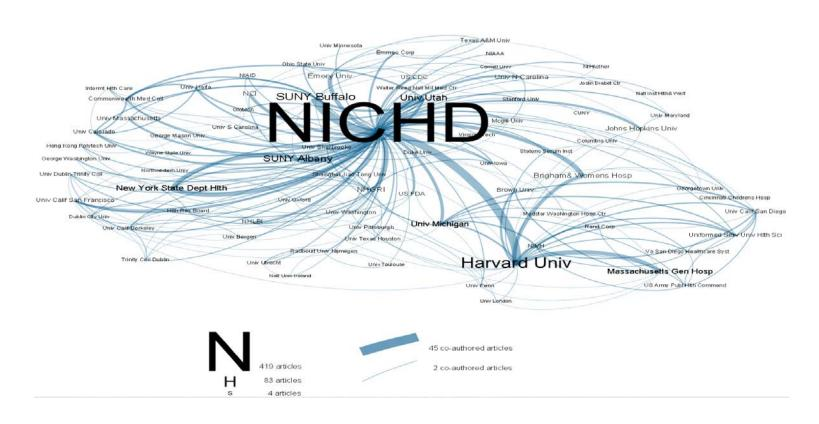


Bibliometric evaluation of 419 papers published for 1+ year, NIH Division of Library Services.

Division had 509 publications between 2012-2015.



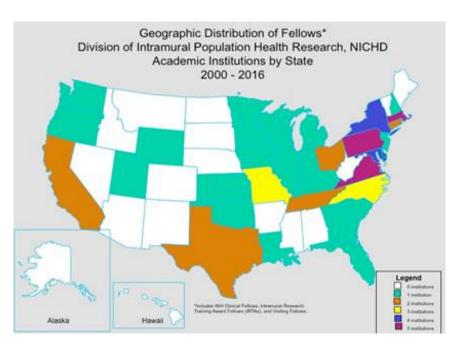
Extramural Collaborations, 2012-2015

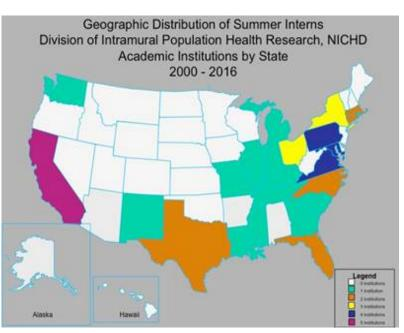


Listing of the top 10 institutions with co-authored publications as derived from listed institutional affiliations. Biometric evaluation conducted by the NIH Division of Library Services.



Geographic Distribution of Fellows & Summer Interns, 2000-2015









Other Metrics, 2012-2015

- 26 press releases
 - Seen by 4.5 billion people globally (and an additional 268k Spanish speaking individuals)
- 8,902 statistical software downloads https://www.nichd.nih.gov/about/org/diphr/bbb/software/fan/Pages/default.aspx



Impact – leveraging resources

 NICHD Fetal Growth Studies leveraged for NIH's ECHO initiative

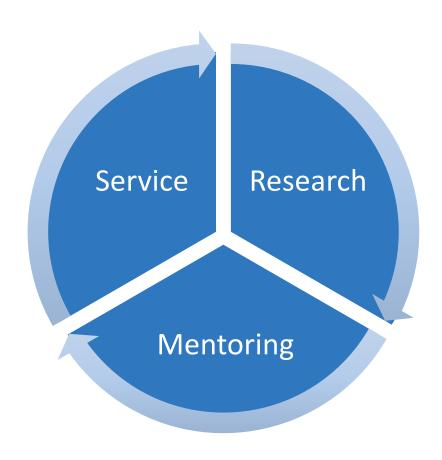
- Web-based calculators & apps
 - Race/ethnic fetal growth standards





Division

(meeting our mission... serving our populations)



50th Anniversary in 2017



Thank you...





Operating Budget, 2012-2017

| | 2012 | 2013 | 2014 | 2015 | 2016 | 2017 | |
|---------------------------------|-----------|-----------|-----------|-----------|-----------|------|--|
| Personnel | 5,132,392 | 4,865,923 | 4,592,322 | 4,789,031 | 5,321,623 | | |
| Training | 1,055,483 | 1,150,214 | 1,495,988 | 1,423,369 | 1,492,205 | | |
| Other costs | 391,467 | 335,552 | 390,140 | 398,408 | 318,172 | | |
| NICHD taps | | | 1,075,000 | 1,285,000 | 1,914,000 | | |
| | | | | | | | |
| Total | 6,902,000 | 6,352,000 | 7,553,000 | 7,896,000 | 9,047,000 | | |
| % NICHD Intramural Budget | 3.7 | 3.6 | 4.1 | 4.2 | 4.8 | | |



Research Budget, 2012-2017

| | 2012 | 2013 | 2014 | 2015 | 2016 | 2017 |
|-----------------------|------------|------------|------------|------------|------------|------|
| Intramural Funding | 13,000,000 | 13,500,000 | 13,500,000 | 13,544,000 | 13,800,000 | |
| Other Funding* | 2,236,043 | 409,766 | 2,939,090 | 981,355 | 220,000 | |

^{*}This includes funding from grants, other institutes and sources.



Intramural Research Budgets, NICHD, 2012-2016*

| | FY2012 | FY2013 | FY2014 | FY2015 | FY2016 | | |
|---|---------|---------|---------|---------|---------|--|--|
| DIR (N= 73 tenure track & senior investigators) | | | | | | | |
| Labs & clinics** | 105,003 | 95,179 | 96,627 | 96,627 | 100,490 | | |
| Assessments | 59,771 | 60,070 | 63,580 | 63,013 | 63,608 | | |
| PPRO contract | 15,500 | 17,022 | 15,645 | 16,318 | 17,153 | | |
| DIR Subtotal | 179,774 | 172,271 | 175,852 | 176,980 | 181,251 | | |
| DIPHR (N= 17 tenure track & senior investigators) | | | | | | | |
| Operating costs | 6,579 | 6,352 | 6,478 | 6,611 | 6,894 | | |
| Assessments | | | 1,075 | 1,285 | 1,927 | | |
| R & D contracts | 15,001 | 13,849 | 16,384 | 14,466 | 14,020 | | |
| DIPHR Subtotal | 6,902 | 6,352 | 7,553 | 7,896 | 8,821 | | |
| Total | 186,676 | 178,623 | 183,405 | 184,876 | 190,073 | | |

*In thousands of dollars; **Includes renovations Cost per investigator \$2.5 and \$n, respectively



Strategic Plan, 2017-2022

- Early origins of health & disease
- Clinical trials of low-cost interventions
- Building methods & tools for hierarchical, high dimensional & longitudinal data
- Implementation & dissemination sciences
- Capacity building through mentoring, data sharing, leveraging talent & resources